





Ordering No.: PGG1WHS-656 (Water-Cooling Plate)



Applications

- · Industrial automation machinery
- · Industrial control system
- · Mechanical and electrical equipments
- Electronic instruments, equipments Laser equipments
- Charging system
- · Electrolysis system
- DC centralized bus

GTIN CODE

MW Search: https://www.meanwell.com/serviceGTIN.aspx

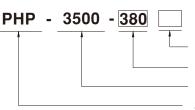
Features

- High voltage output(115/230/380V DC)
- Slim and Low profile (60mm)
- · Fanless design with water or conduction cooling
- Active PFC design and efficiency up to 96%
- · Built-in PMBus communication protocol, CANbus optional
- Output voltage and constant current level programmable
- Protections: Short circuit / Overload / Over voltage
 / Over temperature
- · Built-in remote ON/OFF control and DC-OK active signal
- Optional water-cooling plate for quick installation
- OVC III operating altitude up to 2000 meter
- LED indicator for power on
- 5 years warranty

Description

PHP-3500-HV series is a 3500W single-output slim type power supply with 60mm of low profile design. Adopting the full range 90~264VAC input, the entire series provides an output voltage line of 115V, 230V and 380VDC. In addition to the high efficiency up to 96%, that the whole series operates from -30° C $\sim +70^{\circ}$ C under water cooling. PHP-3500-HV has the complete protection functions and 2G anti-vibration capability; it complies with the international safety regulations such as TUV BS EN/EN62368-1, UL62368-1, and design refers to BS EN/EN61558-1 and BS EN/EN60335-1. PHP-3500-HV series serves as a high performance power supply solution for various industrial and DC centralized bus applications.

Model Encoding



Communication protocol option Output voltage(115/230/380V) Rated wattage Series name

Туре	Communication Protocol	Note
Blank	PMBus protocol	In Stock
CAN	CANBus protocol	By request



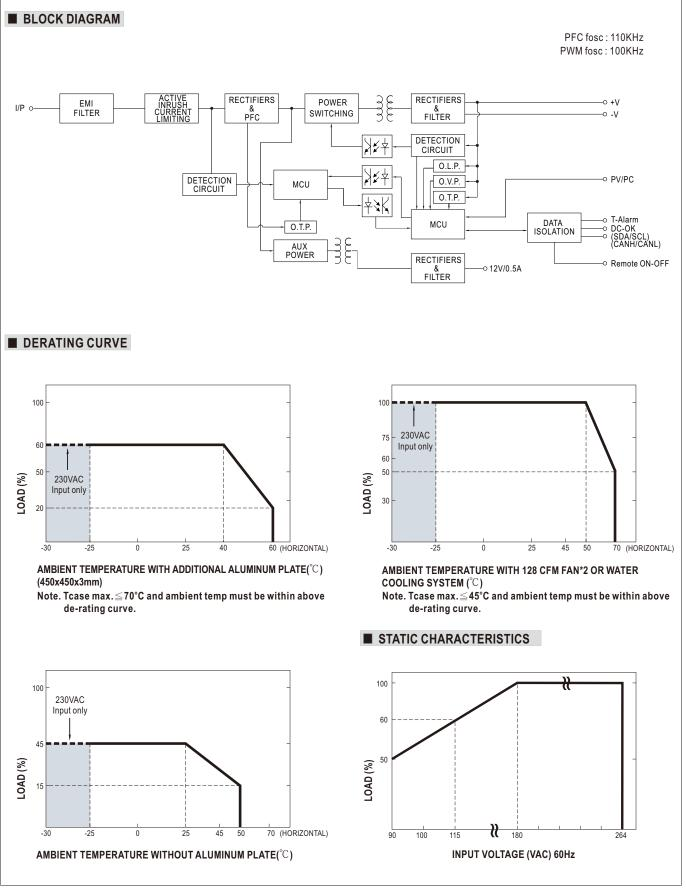
File Name: PHP-3500HV-SPEC 2024-12-02

	ON					
MODEL		PHP-3500-115	PHP-3500-230	PHP-3500-380		
	DC VOLTAGE (Factory default)	115V	230V	380V		
	CURRENT (Factory default)	25.2A	15.2A	9.2A		
	RATED CURRENT(Max.)	26.3A	16.1A	10.5A		
	POWER (Factory default)	2898W	3500W	3500W		
	RATED POWER(Max.) Note.12	3500W	3500W	3500W		
	RIPPLE & NOISE (Max.) Note.2	1.15Vp-p	2.3Vp-p	3.8Vp-p		
OUTPUT		By built-in potentiometer, SVR				
	VOLTAGE ADJ. RANGE	110~160V	170~260V	260~400V		
	VOLTAGE TOLERANCE Note.3	±1.0%	±1.0%	±1.0%		
	LINE REGULATION	±0.5%	±0.5%	±0.5%		
	LOAD REGULATION	±0.5%	±0.5%	±0.5%		
	SETUP, RISE TIME	2000ms, 60ms/230VAC at full load 2500ms	, 60ms/115VAC at 60% load			
	HOLD UP TIME (Typ.)	16ms/230VAC at 75% load 10ms/230VAC at	full load 10ms/115VAC at 60% load			
	VOLTAGE RANGE Note.4	90 ~ 264VAC 127 ~ 370VDC				
	FREQUENCY RANGE	47 ~ 63Hz				
	POWER FACTOR (Typ.)	PF≥0.95/230VAC at full load PF≥0.95/115VAC at 60% load				
INPUT	EFFICIENCY (Peak) Note 11	95% 95.5% 96%				
	AC CURRENT (Typ.)	20A/230VAC 21A/115VAC				
	INRUSH CURRENT (Typ.)	Cold start 80A/230VAC 40A/115VAC				
	LEAKAGE CURRENT	2mA/240VAC				
	LEANAGE CONNENT	105 ~ 115% rated current				
	OVER LOAD		ut down O/P voltage after 5 sec. After O/P volta	ine falls, re-nower on to recover		
PROTECTION	SHORT CIRCUIT		it will shut down after 5 sec, re-power on to reco			
	OVER VOLTAGE	168 ~ 200V	273 ~ 320V	413 ~ 460V		
		Protection type :Shut down O/P voltage,re-por				
	OVER TEMPERATURE	Protection type :Shut down O/P voltage, recov	vers automatically after temperature goes dowr			
	OUTPUT VOLTAGE	Adjustment of output voltage is allowable to	50~120% of nominal output voltage.			
	PROGRAMMABLE(PV) Note 5,6	Please refer to the function manual				
FUNCTION	OUTPUT CURRENT	Adjustment of constant current level is allow	vable to 20 ~ 100% of rated current.			
	PROGRAMMABLE(PC) Note 6	Please refer to the Function Manual.				
	REMOTE ON/OFF CONTROL	Power ON : Short circuit Power OFF : Open circuit				
	AUXILIARY POWER	12V@0.5A tolerance±10%, ripple 150mVp-p				
	DC-OK SIGNAL	The TTL signal out, PSU turn on = -0.5 ~ 0.5	V; PSU turn off = 3.5 ~ 5.5V. Please refer to	the Function Manual.		
	WORKING TEMP.	-30 ~ +70°C (Refer to "Derating Curve")				
	WORKING HUMIDITY	20 ~ 90% RH non-condensing				
ENVIRONMENT	STORAGE TEMP., HUMIDITY	-40 ~ +85°C , 10 ~ 95% RH non-condensing				
	TEMP. COEFFICIENT	±0.03%/°C (0~50°C)				
	VIBRATION	10 ~ 500Hz, 2G 10min./1cycle, 60min. each along X, Y, Z axes				
	OVER VOLTAGE CATEGORY	III; According to EN61558; altitude up to 2000 meters.				
	SAFETY STANDARDS	UL62368-1,TUV BS EN/EN62368-1, EAC TP TC 004 approved ; design refers to BS EN/EN61558-1, BS EN/EN60335-1				
	WITHSTAND VOLTAGE	I/P-O/P:6KVDC I/P-FG:4KVDC O/P-FG:4KVDC				
	ISOLATION RESISTANCE	I/P-O/P, I/P-FG,O/P-FG:100M Ohms/500VDC	C/25℃/ 70%RH			
		Parameter	Standard	Test Level / Note		
		Conducted	BS EN/EN55032 (CISPR32)	Class A		
		Radiated	BS EN/EN55032 (CISPR32)	Class A		
	EMC EMISSION	Harmonic Current	BS EN/EN61000-3-12			
CALETY .		Voltage Flicker	BS EN/EN61000-3-3			
SAFETY &		Parameter	Standard	Test Level / Note		
EMC		ESD	BS EN/EN61000-4-2	Level 3, 8KV air ; Level 2, 4KV contact		
(Note.7,8)		Radiated	BS EN/EN61000-4-2 BS EN/EN61000-4-3	Level 3		
		EFT / Burst				
			BS EN/EN61000-4-4 BS EN/EN61000-6-2	Level 3 2KV/Line-Line 4KV/Line-Earth		
	EMC IMMUNITY	Surge				
		Conducted	BS EN/EN61000-4-6	Level 3		
		Magnetic Field	BS EN/EN61000-4-8	Level 4		
		Voltage Dips and Interruptions	BS EN/EN61000-4-11	>95% dip 0.5 periods, 30% dip 25 periods, >95% interruptions 250 periods		
OTHERS	MTBF DIMENSION	576.5K hrs min. Telcordia SR-332 (Bellcore 380*141.4*60mm (L*W*H)	e); 63.9K hrs min. MIL-HDBK-217F (2	5°C)		
UTHERS	PACKING	4.07Kg;4pcs/16.28Kg/2.46CUFT				
NOTE	 All parameters NOT specially mentioned are measured at 230VAC input, rated load and 25℃ of ambient temperature. Ripple & noise are measured at 20MHz of bandwidth by using a 12" twisted pair-wire terminated with a 0.1uf & 47uf parallel capacitor. Tolerance :includes set up tolerance, line regulation and load regulation. Derating may be needed under low input voltages. Please check the derating curve for more details. Without water or fan cooling to provide adequate heat dissipation, OTP might be triggered if trimming output voltage by PV signal toward upper or lower limits of nominal voltage. Under such condition, enhanced cooling on PSU is highly recommended. In the control priority on Vout and lout trimming, Please refer to the table on page 9. Output will shut down after O/P voltage is below < 80% of Vset for 5 sec, re-power on to recover. Need additional EMI filter to meet regulations of EMC conducted and radiated emission. Characteristics of EMI filter please refer to the table, Minimum Insertion Loss. The power supply is considered a component which will be installed into a final equipment. All the EMC tests are been executed by mounting the unit or a 600mm*900mm metal plate with 1mm of thickness. The final equipment must be re-confirmed that it still meets EMC directives. For guidance on how to perform these EMC tests, please refer to "EMI testing of component power supplies." (as available on https://www.meanwell.com//Upload/PDF/EMI_statement_en.pdf) The ambient temperature derating of 3.5°C/1000m with fanless models and 5°C/1000m with fan models for operating altitude higher than 2000m(6500ft). Refer to derating curve. Product Liability Disclaimer : For detailed information, please refer to https://www.meanwell.com/serviceDisclaimer.aspx 					



3500W Conduction Cooling with High Voltage Output

PHP-3500-HV series



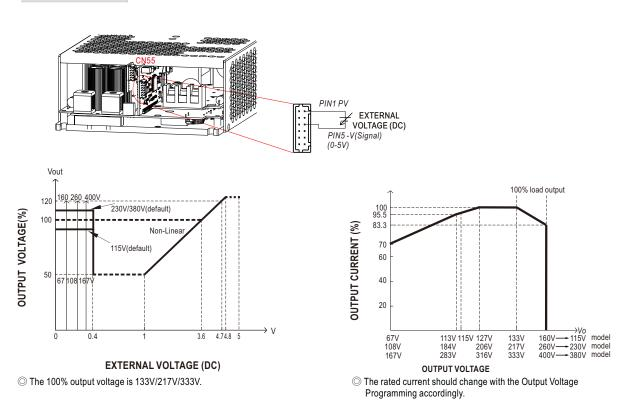
File Name: PHP-3500HV-SPEC 2024-12-02



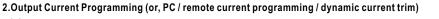
FUNCTION MANUAL

1. Output Voltage Programming (or, PV / remote voltage programming / remote adjust / margin programming / dynamic voltage trim)

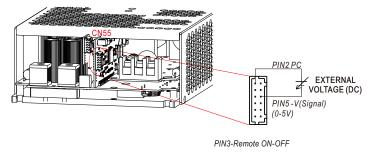
115V, 230V, 380V model







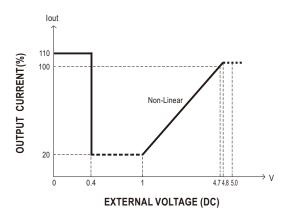
% The output current can be trimmed to 20~100% of the rated current by applying EXTERNAL VOLTAGE.

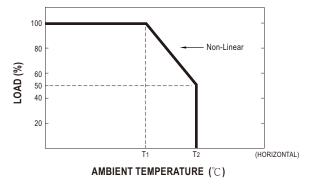


115V, 230V,380V model

% Covered by over temperature protection, auto de-rating function works under operation either in PC mode or under control by communication protocol . T1(Typ.): Maximum ambient temperature of full load.

T2(Typ.): T1+5℃.





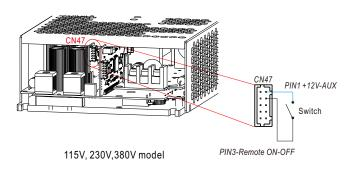
 \bigcirc The 100% output current is rated current.

 \bigcirc Maximum operation current < 100% is recommended.



3.Remote ON-OFF Control

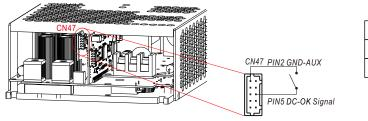
The power supply can be turned ON/OFF individually or along with other units in parallel by using the "Remote ON-OFF" function.



Remote ON-OFF	Power Supply Status	
Short circuit	ON	
Open circuit	OFF	

4.DC-OK Signal

DC-OK signal is a TTL level signal. The maximum sourcing current is 10mA and the maximum external voltage is 5.6V.




DC-OK signal	Power Supply Status	
"High" >3.5~5.5V	OFF	
"Low" <-0.5~0.5V	ON	

115V, 230V, 380V model

5.PMBus Communication Interface

PHP-3500-HV supports PMBus Rev. 1.1 with maximum 100KHz bus speed, allowing information reading, status monitoring, output trimming, etc. For details, please refer to the Function Manual.







%Control Pin No. Assignment(CN47) : HRS DF11-10DP-2DS or equivalent



Pin No.	Function	Description	
1	+12V-AUX	Auxiliary voltage output, 10.8~13.2V, referenced to GND-AUX (pin 2). The maximum load current is 0.5A. This output has the built-in "Oring diodes" and is not controlled by the Remote ON/OFF contro	
2	GND-AUX	Auxiliary voltage output GND. The signal return is isolated from the output terminals (+V & -V).	
3	Remote ON-OFF	The unit can turn the output ON/OFF by electrical signal or dry contact between Remote ON/OFF and +12V-AUX. (Note.1) Short (10.8 \sim 13.2V) : Power ON ; Open (-0.5 \sim 0.5V) : Power OFF ; The maximum input voltage is 13.2V.	
4	GND-AUX(S)	The signal return is isolated from the output terminals (+V & -V).	
5	DC-OK	High $(3.5 \sim 5.5V)$: When the Vout $\leq 80\% \pm 5\%$.Low $(-0.5 \sim 0.5V)$: When Vout $\geq 80\% \pm 5\%$.The maximum sourcing current is 10mA and only for output. (Note.1)	
6	T-ALARM	High (3.5 ~ 5.5V) : When the internal temperature exceeds the limit of temperature alarm. Low (-0.5 ~ 0.5V) : When the internal temperature is normal. The maximum sourcing current is 10mA and only for output(Note.1)	
7.0	SDA	For PMBus model: Serial Data used in the PMBus interface. (Note.1)	
7,8	CANH	For CANBus model: Data line used in CANBus interface. (Note.1)	
	SCL	For PMBus model: Serial Clock used in the PMBus interface. (Note.1)	
9,10	CANL	For CANBus model: Data line used in CANBus interface. (Note.1)	

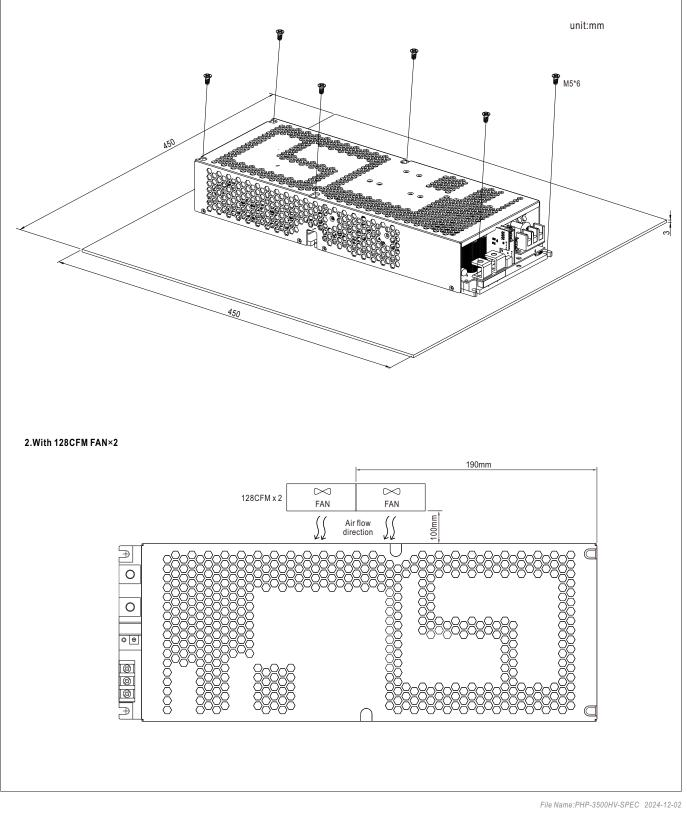
Note1: Isolated signal, referenced to GND-AUX(S).



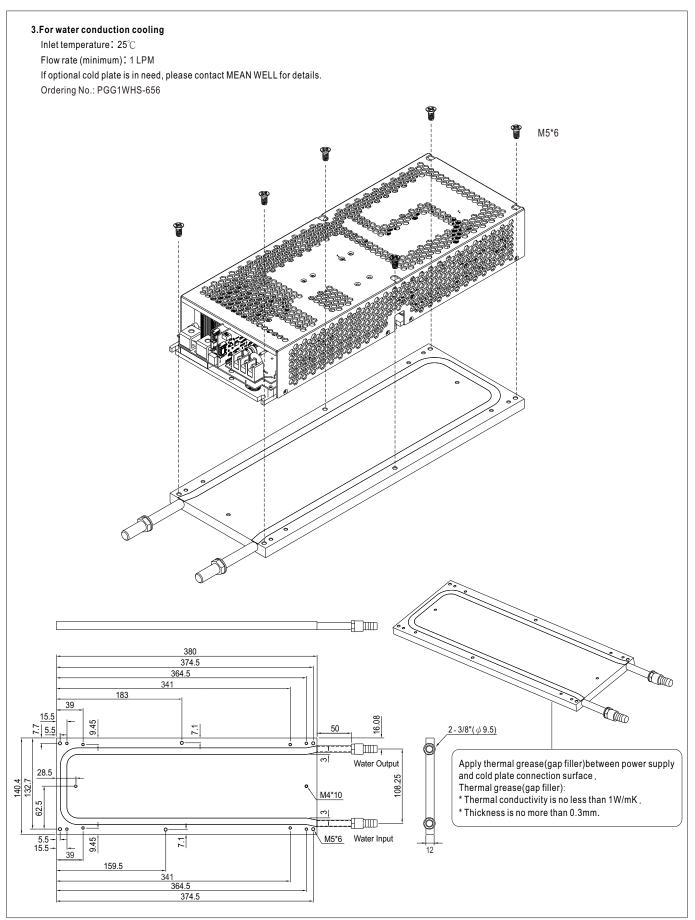
■ INSTALLATION

1. Operate with additional aluminum plate

In order to meet the "Derating Curve" and the "Static Characteristics", PHP-3500-HV series must be installed onto an aluminum plate (or the cabinet of the same size) on the bottom. The size of the suggested aluminum plate is shown as below. And for optimizing thermal performance, the aluminum plate must have an even and smooth surface (or coated with thermal grease), and PHP-3500-HV series must be firmly mounted at the center of the aluminum plate.





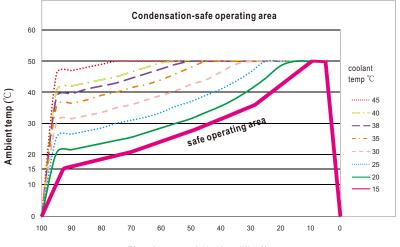




3500W Conduction Cooling with High Voltage Output

PHP-3500-HV series

4.Condensation - Safe operating area



Electric room relative humidity %